TIMBERLAND PRO® POWERTRAIN STEEL TOE STEEL PLATE



TB0A1H3O001



Women's 5.5-11 M UK 3-9 EU 36-43



















FEATURES:

- Premium synthetic with Ripstop Nylon
- · Steel Safety Toe
- Steel Puncture Plate
- Cement construction
- Mesh lining with antimic robial treatment
- Fiberglass shank
- Proprietary outsole with built-in Anti-Fatigue Technology
- Weight 9M 520g

5mm Conductive Poliyou footbed:

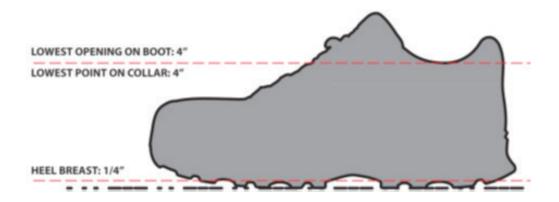
- · Resilient: recovers for the next footstrike
- Lightweight
- · Self Molding
- Moisture-wicking and air-permeable

TIMBERLAND PRO ® POLYURETHANE OUTSOLE:

- BASF ® Rubberlike PU
- Molded inverted cone Anti-Fatigue Technology
- Fuel and Oil Resistant
- Slip resistant
- · Abrasion resistant

MEASUREMENTS:

((All measurements are external)





TB0A1H3O001

BRITISH STANDARD

Personal protective equipment — Footwear — Test method for slip resistance

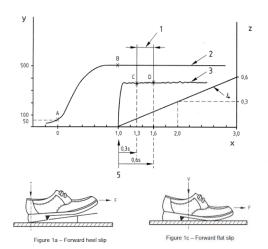


Table A.1 — Requirements for footwear resistant to slip on ceramic tile floor with SLS

Test conditions of ISO 20344:2004/Amd1:2007, Clause A.1	Coefficient of friction	
Condition A (forward heel slip)	Not less than 0,28	
Condition B (forward flat slip)	Not less than 0,32	

A.3 Slip resistance on steel floor with glycerol

Footwear resistant to slip on steel floor with glycerol shall fulfil the requirements of Table A.2.

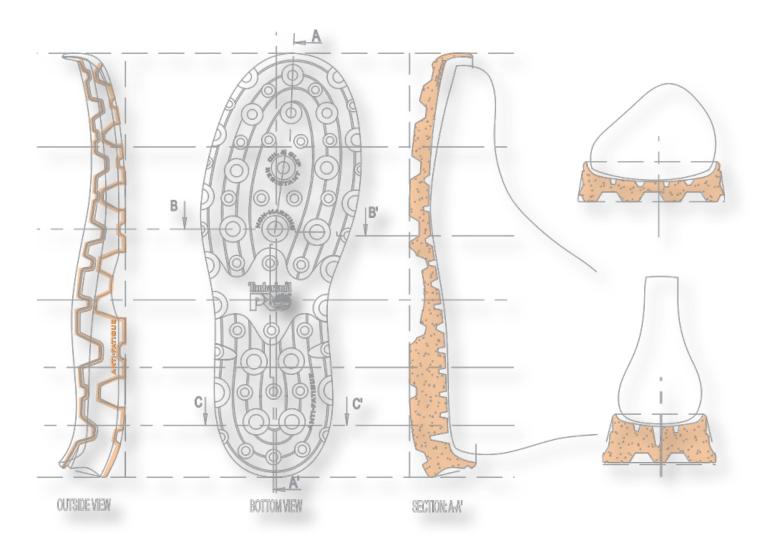
 ${\it Table A.2-Requirements for footwear resistant to slip on steel floor with glycerol}$

Test conditions of	Coefficient of friction		
ISO 20344:2004/Amd1:2007, Clause A.1	Values to be applied up to and including 2008-12-31	Values to be applied on and after 2009-01-01	
Condition C (forward heel slip)	Not less than 0,12	Not less than 0,13	
Condition D (forward flat slip)	Not less than 0,16	Not less than 0,18	



TB0A1H3O001

OUTSOLE: PRO360 POLYURETHANE OUTSOLE



OIL RESISTANCE:

Test method	Sample	IRM903 for 46 hrs (ASTM Oil #3)	EN 345 for 22 hrs (ASTM Fuel A)	Fuel B for 46 hrs (Jet Fuel)	Diesel for 22 hrs
SATRA TM63	PRO FB#1	+2.3%	+3.4%	+29.6%	+22.8%
	PU	+2.2%	+0.4	+13.5%	+1.0%
	TPU	+1.0%	+0.4	+13.1%	+5.6%
	Standard	=12%</td <td><!--=12%</td--><td><!--=60%</td--><td>No Standard limits, but low values represent best performance.</td></td></td>	=12%</td <td><!--=60%</td--><td>No Standard limits, but low values represent best performance.</td></td>	=60%</td <td>No Standard limits, but low values represent best performance.</td>	No Standard limits, but low values represent best performance.